exocad

DentalCAD

Powered by passion, executed in excellence





Our three core values are innovation, freedom, and passion

My team and I have been working tirelessly over the past ten years to create the best user experience for you. State-of-the-art solutions, reliability and freedom of choice are our passions. This is why we continuously strive to make DentalCAD the best CAD/CAM software platform there is for dental professionals.

Tillmann Steinbrecher, CEO exocad GmbH

Flexible, fast, full-featured

Powerful CAD solution for dental labs

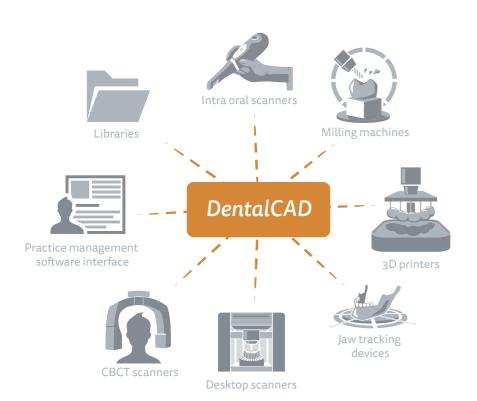
exocad *DentalCAD* is the leading OEM-branded dental CAD software: great for beginners and even more powerful in the hands of an expert.

Our CAD software is known for its speedy operation and ease of use, helping you minimize training costs and maximize productivity. It is reliable and robust even for solving complex cases on a daily basis.

The speed and flexibility of exocad's *DentalCAD* was achieved by harnessing the latest research results on organic modeling. For many years, our team of engineers has consistently delivered innovations to a rapidly evolving market.

We listen to our customers and continue to integrate the latest insights to ensure that exocad users stay way ahead of the curve.

Discover *DentalCAD* – our globally renowned software solution for outstanding dental restoration designs.





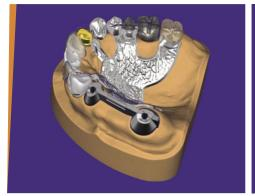
DentalCAD | 5

For more videos, information or contact details, visit exocad.com/dentalcad - or simply scan the QR code.



Integrate, create, manufacture

Advance your dental lab and facilitate your workflows with DentalCAD - exocad's powerful software solution specifically designed for technicians. Enjoy full flexibility, extensive features and intuitive functions alongside maximum reliability when working with DentalCAD. We at exocad know that restorative dentistry is an art. That is why we provide you with all the tools you need while guaranteeing you freedom of choice. Working with DentalCAD is hassle-free and easy to master. From quick volume production to the most complex, customized solutions – everything is possible with DentalCAD.









Design customized, beautiful and functional dental restorations: crowns, bridges, copings, veneers, inlays, onlays, pontics, provisionals, removables, and dental appliances all with DentalCAD.

Robust – speedy operation even with complex cases

Enjoy the highest productivity with DentalCAD. Our powerful software platform operates reliably and speedily processes high data volumes.

Consistent and logical - rich user experience

Our DentalCAD software fully adapts to your needs and workflows. Continuous extensive testing and proven solutions guarantee maximum ease of use and performance.



Freedom of choice - seamless

integration with 3rd party

production equipment

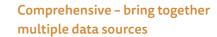
User-friendly - guided workflows in wizard mode

Maximize your return on hardware investments. Thanks to the open software architecture, you can use almost any scanner, 3D printer or milling machine. In DentalCAD's open library, you can access a broad range of materials from leading manufacturers or utilize generic blanks.



Wizard

exocad's proven wizard-based workflow guides you through every step of your dental restoration design and production process. In DentalCAD's expert mode, you can adjust your settings individually and while accessing extensive supplementary features and tools.



Combine virtually any open data sources relevant to your case: Intraoral and model scans, 3D face scans, jaw motion data, DICOM files and patient photos.



Freedom of choice for dental experts

With DentalCAD, the choice is yours: Easily and seamlessly integrate our powerful dental CAD software solution with all exocad products and modules in one seamless digital workflow. Exceptional usability, performance and flexibility are guaranteed. Thanks to its open and vendor-neutral software architecture, you can use DentalCAD with your existing equipment, such as any open scanner, 3D printer or milling machine. With DentalCAD, you control the desired workflows. Expand your portfolio with our wide range of add-on modules and improve collaboration with clients and service providers alike - for reliable results that are cost- and time-efficient.

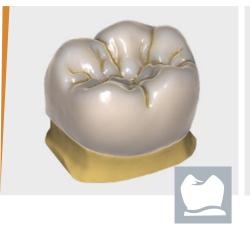


Visit us on YouTube! On our channel, you'll find stunning technology previews, useful video tutorials and informative quick guides to help you handle our products most effectively: videos.exocad.com



A broad range of indications and functions included in core version

DentalCAD's core version supports you in designing various esthetic and functional dental restorations and dental appliances based on individual anatomies and requirements. Its intuitive user interface, extensive functions and open tooth and material libraries guarantee outstanding results.



Anatomic crowns

Design beautiful and functional crowns with minimal effort. Multiple high-quality tooth libraries included.



Anatomic/simple copings

Inspired by the full anatomy, you can take advantage of cutback options to create optimal copings.



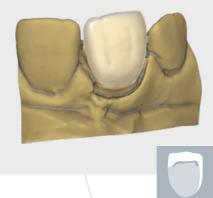
Attachments

Attachment shapes from an extensive library can be added to or removed from your design.



Inlays/onlays

Beautiful, natural-looking inlay and onlay restorations can be designed rapidly and easily.



Veneers

Achieve highly esthetic results with just a few mouse clicks. Several beautiful tooth libraries are included.



Waxups

Waxups made by hand can be scanned, edited and copy-milled. It is also possible to create waxups digitally.



exocad users benefit from the simple operating concept of our proven, open exocad software platform by delivering high-performance and reliable results they can fully trust.

Maik Gerth, CTO exocad GmbH



Bridges

Design full-contour bridges and frameworks including inlay, cantilever, and Maryland bridges.



Telescopic crowns

exocad gives you maximum flexibility when designing telescopic crowns.



10 | DentalCAD DentalCAD | 11

Extensive, versatile, integrated

Enhanced options and services thanks to numerous add-on modules

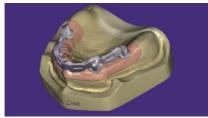
Easily extend your service offerings with one or more of exocad's add-on modules. All modules are fully integrated into DentalCAD – providing you with one smooth, stable and seamless workflow. Enjoy greater functionality according to your needs while remaining fully flexible and cost-efficient.






Implant Module Design abutments and screw-retained bridges.

> page 12/13



Bar Module Advanced bar design for both standard and complex bars.

> page 14/15





Model Creator

Create physical models from digital impression scans.

> page 16/17





Bite Splint Module

Design night guards, bite splints and simple appliances.







Provisional Module

Create eggshell temporaries based on pre-op scans.



PartialCAD

Design removable partial denture frameworks.

> page 19







FullDenture Module Digital design of full

> page 22

dentures.





TruSmile Module Realistic rendering of dental restorations.

> page 23

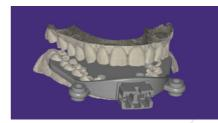




Virtual Articulator

Simulate jaw movement and analyze dynamic occlusion.

> page 24





Jaw Motion Import

Import jaw measurement from devices.

> page 25





DICOM Viewer

Visualize voxel CT data during the design process.

> page 26





Smile Creator

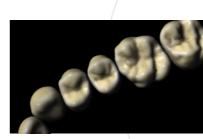
Next generation smile design: the best of 2D and 3D.

> page 27



Extensive library of beautiful natural teeth.

> page 28/29





Tooth Library



Add-on Module: Implant Module

Design implant based restorations

With the Implant Module for DentalCAD, you can directly design screw-retained crowns and bridges as well as custom abutments. Even designing abutment and suprastructures in one single CAD session is possible. Angulated screw channels are supported as well.

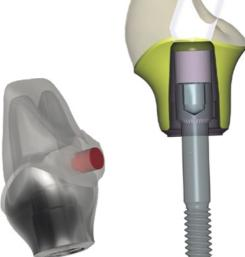
With Implant Module, the choice is yours! Either mill in-house or send out your files for production. The add-on module supports a wide range of in-house milling systems. In addition, leading production centers will accept files generated by exocad software.

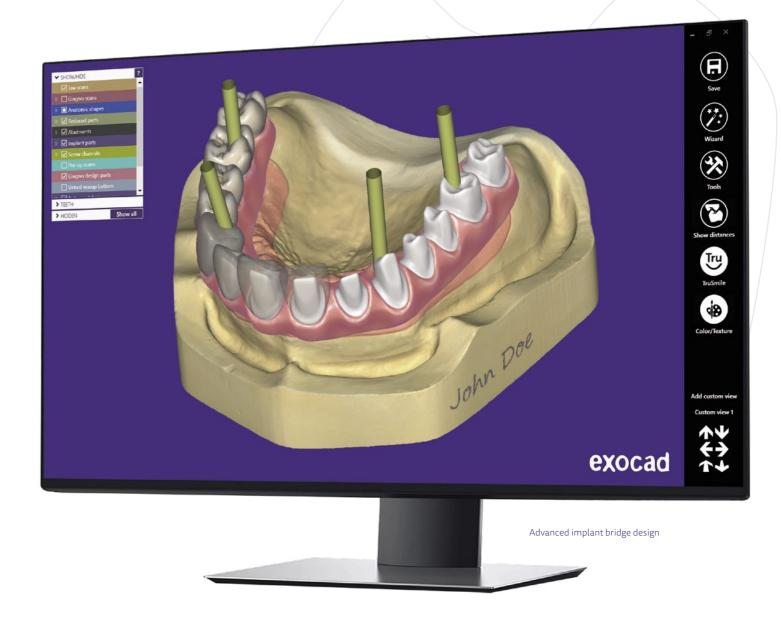
> Flexible design options for various types of implant-based restorations











Quick and easy to use

With exocad's Implant Module, the design of custom abutments is easy and straightforward.

The design of screw-retained bridges, crowns and copings also becomes an easy task.





A huge selection of implant libraries

exocad's Implant Module is delivered with an extensive set of implant libraries and supports a huge selection of implant systems - from top-tier implant manufacturers to smaller local players. There is an even wider range of titanium bases from third-party manufacturers to choose from. In addition, many milling centers provide dedicated libraries for exocad's Implant Module.

exocad.com/library-integration



Add-on Module: Bar Module

Advanced bar design

exocad's Bar Module allows both fast and easy realization of standard dental bars as well as advanced complex bar designs.

Fast design of standard bars

The bar is designed considering the shape and position of full anatomical restorations. Attachments or retentions can be added to the design; cylindrical holes or even arbitrary geometries can be cut out to bolt or glue pre-fabricated attachments onto the bar. An extensive library of pre-defined editable bar profiles allows you to efficiently meet your customers expectations.

Thanks to its elaborate range of options, exocad's Bar Module allows you to design dental bars that solve complex clinical situations gracefully while providing maximum comfort for patients.

Secondary structure with retentions







Bar with attachments



Extreme accuracy

Producing bars with optimal fitting requires an ultra-precise scanning system. Our software features workflow integration with high-precision measurement devices, including tactile scanners, to ensure high process reliability. Thanks to our collaboration with leading CAM vendors, precision and process reliability is also assured on the production side.

Your freedom of choice: exocad.com/scanner



Bar with retentions

The state of the s

exocad **



Add-on Module: **Model Creator**

Create physical models from digital impression scans

exocad's *Model Creator* module helps you create physical models from intra-oral scan data or impression scans.

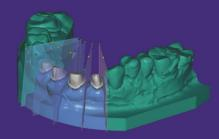
Both the design of models with detachable segments (using premanufactured bases) and the design of monolithic models (where the prepared die is either removable or a separate check die) are supported.

Combined with our *Implant Module, Model Creator* enables you to create models with lab analogues and removable gingiva masks.





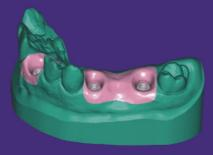
One add-on module – many possibilities



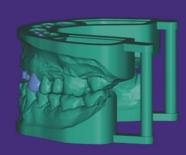




Different model/die styles available



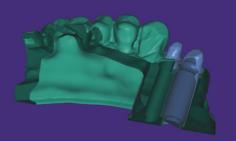
Create models with implant analogs



Full arch, upper and lower models



Labeling your models



Hollow models allow extremely cost-efficient printing



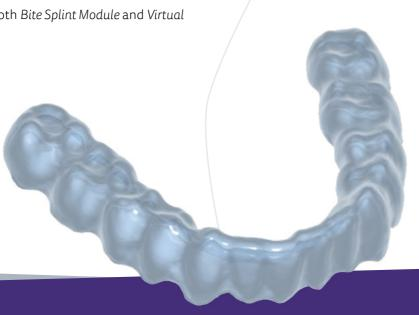
Add-on Module: **Bite Splint Module**Design night guards

With exocad's *BiteSplint Module*, you can design high-quality therapeutic night guards quickly in just a few steps.

Thanks to its easy-to-use customization tools and its intuitive workflow that guides you through the design process, producing bite splints is efficient and profitable.

The add-on module's extensive functionality allows you to virtually adjust the occlusion and remove undesirable interferences. You can also smooth and morph the surface of your night guards individually or select the option for automatic flattening of the posterior occlusal surface. Heighten patient satisfaction and brand identification of your design by adding your logo and text.

We recommend using a combination of both *Bite Splint Module* and *Virtual Articulator* for optimal results.



Produce directly

Provide same-day dental solutions for your patients by using exocad's open architecture – fabricate custom-designed therapeutic night guards directly on any compatible, open milling machine or 3D printer.





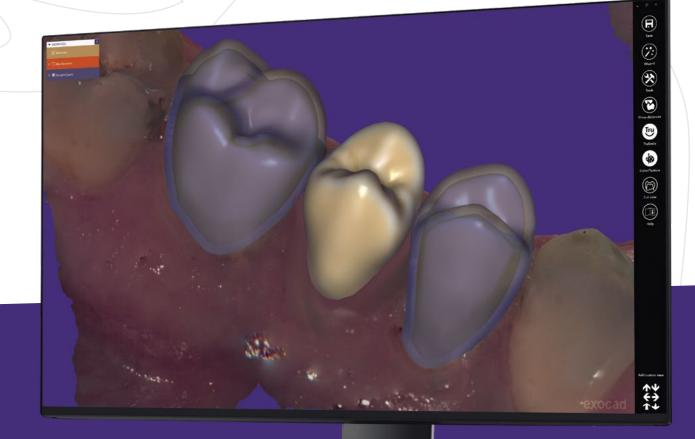


Add-on Module: Provisional Module

Create eggshell temporaries from pre-op scans

Produce temporary crowns and bridges using the eggshell technique prior to your patient's visit.

exocad's *Provisional Module* enables you to create temporaries based on the patient's pre-operative anatomy. Alternatively you can create the provisional crown or bridge by using the tooth library. Then make fine adjustments using an extensive suite of freeforming tools. New tooth morphologies can be clinically evaluated within the module, thereby helping you reduce chair time.



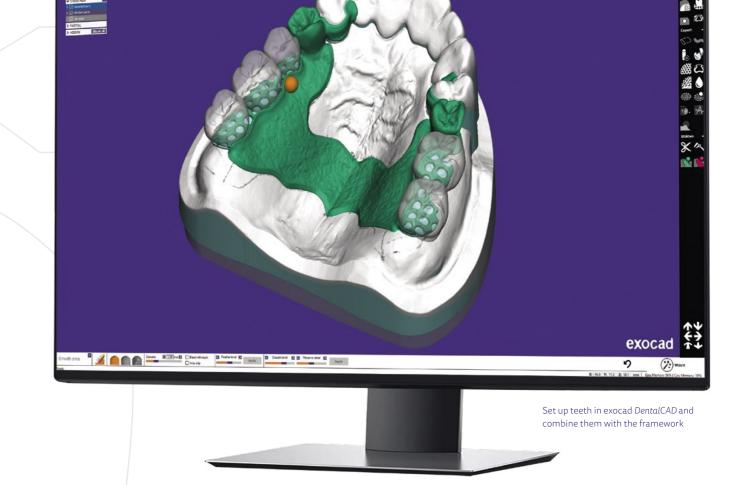


Add-on Module: PartialCAD

Design removable partial denture frameworks

With the partial framework module *PartialCAD*, exocad provides you with a digital solution for designing high-quality removable partial denture frameworks.

Apply advanced design and customization features for meshes, major connectors, clasps, lingual aprons and finish lines. Enjoy the highest design flexibility offered by *PartialCAD's* extensive features and functionality for l-bar retainers, post design with retention and auto-relief for optimal fit. With this module, you can combine partial frameworks with crown and bridge design elements and create support bars for printing. In addition, partial framework customizations with logos and text are possible.





Our goal: everything that can be made in wax can also be designed using our software. As a consequence, PartialCAD provides unparalleled design freedom that will exceed the expectations of even the most demanding experts in partial design.





Add-on Module: FullDenture Module

Digital design of full dentures



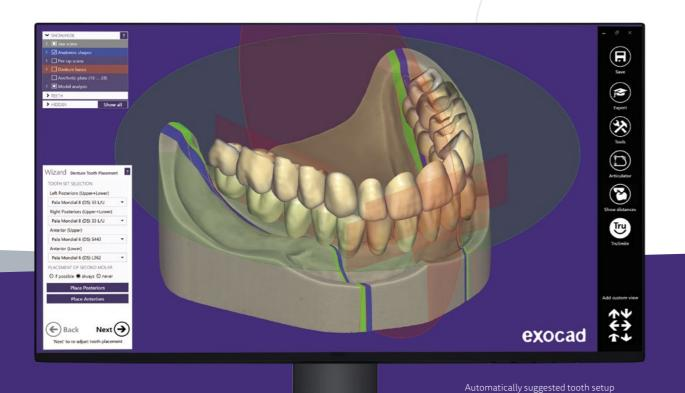
Our FullDenture Module provides a guided workflow for designing highly esthetic full dentures.

Model analysis can be performed digitally. The results will drive an automatic full-arch tooth setup suggestion.

FullDenture Module supports different type of production processes, including two-step-milling, printed denture bases and monolithic printed dentures (e.g. for try-ins).

Take maximum advantage of the digital revolution in denture production!







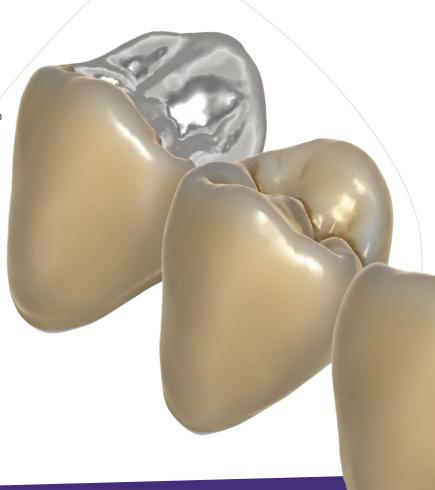
Add-on Module: TruSmile Module


Realistic rendering

of dental restorations

exocad's *TruSmile Module* provides near photorealistic rendering of dental restorations – in real-time during the design process.

In addition to providing a "What You See Is What You Get" user experience, *TruSmile* is also a powerful marketing tool for you and your customers, e.g. to help convince a patient to opt for a ceramic restoration instead of a metal crown.





Natural coloring

Choose from single-tooth standard color presets and adjust them for a realistic result preview.

24 | DentalCAD DentalCAD | 25



Add-on Module: Virtual Articulator

Simulate jaw movement and consider dynamic occlusion

exocad's Virtual Articulator allows you to consider dynamic occlusion when designing any restoration with occlusion.

The positioning of stone models within the physical articulator can be precisely transferred into the software - with the aid of a scanner that supports virtual articulation as well – to achieve perfect patient-specific results. Parameters such as condylar angle, bennet angle and immediate side shift can be adjusted as in a physical articulator.

To import jaw motion data from 3rd party measurement devices, the Virtual Articulator module can be combined with the Jaw Motion Import module.






Add-on Module: Jaw Motion Import Import jaw measurements from devices

The Jaw Motion Import module allows you to import jaw movement registration data from external devices such as the JMA system from Zebris.

The add-on module works in combination with the Virtual Articulator module.

For experts: combine with Model Creator to create innovative, semi-dynamic physical models.





Transfer patient's actual, dynamic jaw movements into the software. Simulate them during the design process and create custom-fit restorations.















Add-on Module: **DICOM Viewer**

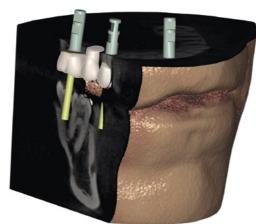
Visualize voxel CT data during the design process

exocad's *DentalCAD* platform includes an optional *DICOM Viewer** that allows you to visualize voxel data from CT machines during the design of dental restorations.

Get enthused about the high-speed processing of large CBCT files. Driven by optimized data handling algorithms and snappy graphics rendering, the DICOM Viewer provides market-leading DICOM loading and visualization speeds.









Add-on Module: Smile Creator In-CAD Smile Design

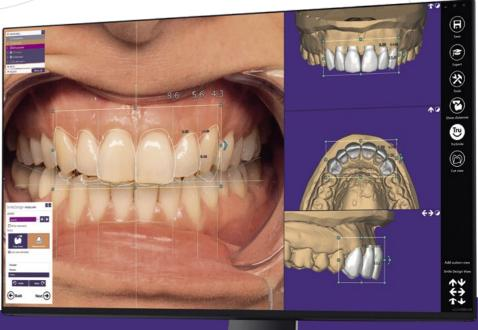


Create added value with Smile Creator - exocad's innovative In-CAD smile design solution for predictable esthetic smile makeovers. Integrated into the DentalCAD platform, Smile Creator empowers you to reliably create prosthetically feasible esthetic designs thanks to our innovative 2D/3D technology.

By combining patient photos, outlines and 3D situations, esthetic relationships between teeth, smile and face can be evaluated. Patient photos are automatically converted to 3D objects, which are then matched to the 3D scans of the teeth. This offers dentists and dental technicians a realistic perspective for a restorative treatment plan. In addition to greater control over the outcome, this improves communication between

dental labs, dentists and patients.

Thanks to its guided workflows and extensive features, *Smile Creator* is an intuitive, yet powerful digital planning solution for cosmetic dentistry.



Perfect foundation for prosthetic execution

With *Smile Creator*, you will obtain a real 3D tooth setup as the perfect foundation for later prosthetic implementation with *DentalCAD* as well as implant planning with *exoplan*. Digital waxup models can be realized with exocad's *Model Creator*.



Add-on Module: Tooth Library

Extensive library of beautiful natural teeth

exocad DentalCAD can be enhanced with tooth libraries.

For those who prefer an even wider choice, exocad's add-on module *Tooth Library* provides an additional extensive library of beautiful natural teeth including 61 sets of upper-arch anterior teeth, 19 sets of lower-jaw anterior teeth, 19 sets of upper-arch posteriors and 19 sets of lower-jaw posteriors.

The add-on module is the perfect esthetic base for your restorative designs with its vast tooth libraries. You can easily and individually make adjustments to all predefined teeth for maximum flexibility. All library teeth are fully anatomical and reproduced according to natural morphologies for optimum results.




Comprehensive contents

The ZRS library includes tooth shapes based on the "Anteriores" collection by Dr. Jan Hajtó.

To assist technicians in using the library, a full-color book, poster, and models for each set of teeth are available from 3rd parties.







exocam

State-of-the-art CAM technology



Perfect integration, outstanding results - exocam makes milling easier than ever before.

With exocam, even novice users can take advantage of state-of-the-art CAM technology – seamlessly integrated into our CAD software products. exocam provides you with everything you need for a smooth workflow for the day-to-day operation of a dental lab.



exocam supports production using premill/preform



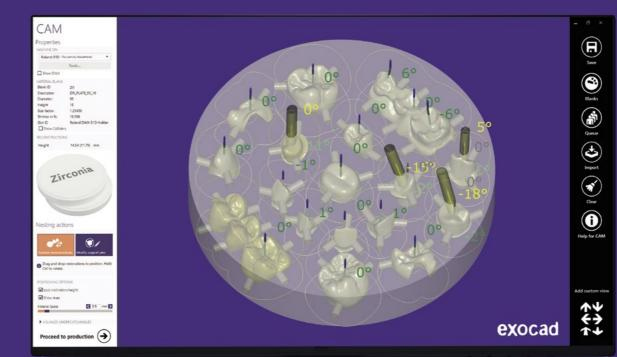
Different preform holders are supported



Multi-layered blank support



Multi-layer blanks can be visualized realistically during CAD design, thanks to our TruSmile Technology



Milling setup made simple with exocam's easy-to-use interface

exocam features

- Design nested within material blocks
- ✓ Production queue management
- ✓ Material block management
- Automated toolpath creation
- ✓ Visualization of toolpaths and milling simulation

Not yet using exocam?

Keep in mind that our open, XML-based exchange formats allow exocad DentalCAD to be easily integrated with other CAM products. Visit our website for further information:

exocad.com/cam-integration

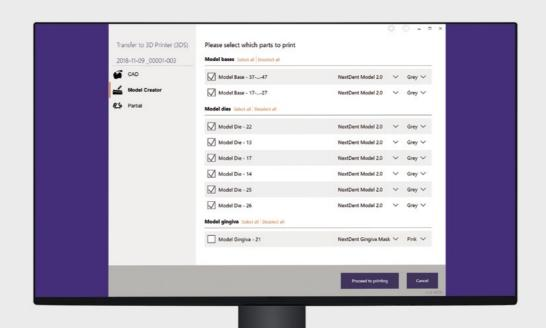
exoprint

The easiest way from CAD to 3D printing

Simplify your 3D printing with exoprint - for greater convenience and usability.

exocad DentalCAD allows a seamless workflow with 3D printers. Our new exoprint tool provides a smooth transition from DentalCAD to 3D printers.

The implementation of the interface between *DentalCAD* and your printing software requires minimal effort. The new *exoprint* tool provides a seamless workflow with 3D printers. Designs and associated information can be passed directly from *DentalCAD* to 3D printing software, using an open xml-based interface. Discover *exoprint* – the smartest way for your 3D printable file transfer.







dentalshare

Fast, secure, and easy data transfer – free of charge

It's more than just "upload to lab" – we aim to cover the full spectrum of multi directional digital data transfer between clinicians, dental technicians, and production centers.

dentalshare enables distributed workflows and efficient online collaboration. We use next-generation compression technology combined with a robust transfer protocol so that even big datasets travel through unstable mobile network connections and restrictive firewalls with ease. For instance, designs can be exchanged, modified, and reviewed prior to production. All transfers utilize state-of-the-art encryption technology and are fully verified once received.

For maximum reliability and fast network throughput, exocad operates its own redundant, distributed server infrastructure with multiple gigabit internet connections and server locations around the world.



No per-transfer fees*, no commission

With dentalshare, we won't gnaw away at your profit margin – there's no per-transfer fee.

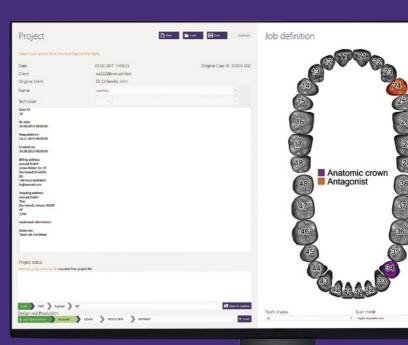
Transparency and privacy

As a dentalshare user, you're in complete control of what data is being sent and when. dentalshare allows you to select and send only the information you actually want to share.

Hardware independent

dentalshare is integrated with the widest range of CAD/CAM hardware and software on the market.

Regardless of the specific products used by your partners, you can be confident that with dentalshare you can connect reliably.



*Subject to fair usage policy

exocad webview

Make your exocad designs available on all devices

The new way of sharing interactive 3D previews of your exocad CAD designs

You want to share your exocad *DentalCAD* design with ease? With just a few clicks, you can generate a secure link to a true 3D preview of your design, that you can share with anyone online. This link can be opened with both desktop and mobile browsers to experience an interactive, true 3D preview of your CAD design.

Free tools and samples

Learn more about our free exocad webview app for mobile devices. It's a fast and convenient multiplatform 3D viewer that allows you to visualize common 3D formats "on the go". Of course, it can also show CAD scenes from preview links generated with dentalshare. Visit webview.dental to directly use it, or experience interactive demos at webview.dental/demo







Unlimited

Integrated solutions powered by exocad

Thanks to partnerships with leading desktop scanner manufacturers, exocad *DentalCAD* is the basis for CAD/ CAM systems with smoothly integrated workflows – while still allowing freedom to choose from many different 3D scanners. From inexpensive laser scanners to high-precision devices using structured light, conoscopic holography, or tactile technology:

You are free to choose what best fits your budget and accuracy requirements.

Our close collaboration with major intraoral scanner manufacturers gives you access to the largest installed base of scanners in dental offices. From established players like 3M, Align, Carestream or DentsplySirona to raising stars like the Medit i500 – exocad integrates with all of them, so that you can reach the widest audience with your digital offerings.

For more details visit exocad.com/oem-integration/



Our resellers


Purchase exocad through one of our many partners

Rather than selling directly, exocad partners with manufacturers, system integrators and dealers to provide integrated solutions, tailored for you.

Our resellers provide their customers with extensive training and competent support. For product support, offers or more information, please contact one of our partners.

Find your partner at exocad.com/partners

A selection of scanner manufacturers





36 | DentalCAD Dental CAD | 37

Enthusiastic customers

What users say about exocad

Our complete software solution provides many reasons for you to start your future in digital dentistry today. But our best referrals come from the thousands of loyal customers we've won over by reinventing the market with exocad's freedom of choice.

Since the Digital Revolution began in the lab industry, we have used almost every available dental CAD program on the market. What myself and my team love most about exocad is its intuitiveness in the hands of dental technicians, its flexibility when designing complex restorations, and its ability to integrate easily with other open platform solutions.

Not only does exocad allow us to handle every type of case sent to us, it also gives us the tools we need to enhance our current digital workflows while peering into the future.

Alwin Ngai Chief Operating Officer

Modern Dental Group Ltd., Shenzhen (China)

> 2000 Employees

The integration of digital dentistry has reinvented the workflow between clinics and dental laboratories.

exocad has become an indispensable tool that allows me to plan and design my cases. Its communication features provide additional value when it comes to making important decisions, as I can access the virtual patient in my Smile Design projects.

Since progressing to expert level, I am able to let my ideas become reality.

had no prior CAD/CAM experience, and got fully up to speed with CAD/CAM in just a few days. exocad for us was, and still is, very straightforward and userfriendly.

When we went digital with exocad, we

Since going digital with exocad, we have been able to expand our customer base, and have grown our business exponentially.

Waldo Zarco NostiDental Technician, Owner

Estudio dental CADCAM,
Algeciras (Spain)
facebook exocad experts group

5 Employees

Aaron Bald Owner

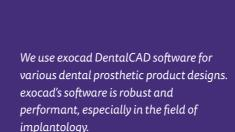
J&B Dental Studio, Deforest, Wisconsin (USA)

5-10 Employees









Dental technicians who use exocad can easily complete even complex implant bar designs, which greatly enhances work efficiency. At the same time, exocad DentalCAD software is integrated with many of the world's scanner brands. This leaves us with more freedom of choice.

Kevin Shi Dental Digital Director

KTJ International Dental Group Shenzhen (China)

> 2000 Employees

When we first started working with exocad, we already had long-term experience with other popular dental CAD programs. Despite diving into the exocad experience with no training, we found we were able to design crowns and bridges that very same day. Five years and several thousand designs later, we have come to the conclusion that exocad can handle almost any case we throw at it!

Thanks to its intuitive user interface, you can work on any design without the need for extensive training, and its flexibility facilitates the design of even the most exceptional cases with ease. Every new feature exocad has provided over the years offers new possibilities and tools for handling every conceivable scenario, quickly and with no fuss.

implants, and bars, the user interface brings dentistry to life with its realistic rendering and practical tools.

The decision to switch our designers to exocad years ago was largely due to exocad's handling of the "out of the ordinary" cases, large or small.

Additionally, we save thousands annually

Dental Arts Laboratories, Inc. consists of 12 total locations. Throughout, we have

28 total design stations ... all exocad. The

software is so versatile; intuitive enough

for our entry-level designers to quickly get

to grips with, while powerful enough for

our veteran CAD designers and their most

complex cases. Designing everything from

crowns and bridges, bite splints, RPDs to

exocad has brought our ideas to life by handling anything we throw at it.

on modules and updates versus

mandatory license fees.

Hansi Lange

Master Dental Technician, Owner

Dental Labor Teuber, Darmstadt (Germany)

22 Employees

Axel Kufner

Crown & Bridge, Department Manager

Dental Arts Laboratories, Inc., Peoria, Illinois (USA)

350 Employees







In a nutshell

Why experts trust our digital dentistry solutions



Faster workflows, improved proficiency

Save time by working with high-performance software that runs robustly, even when dealing with large and complex cases. Quick response times and optimal usability help speed up your daily work.



Reliability you can trust

You can rely on us to create software that you will continue to appreciate and profit from. Our product has proven its stability time and time again, because we always pay the greatest attention to quality and detail. Our reliable upgrades provide new possibilities that are always driven by your needs.



It's easy to use and to reach your high expectations

Your complex procedures can become more simple and efficient, thanks to our experience in working closely with dental professionals like yourself, creating more accessible dental software for the digital age.



Independent & innovative

Our software puts you at the forefront of innovation. Since our foundation, our dedicated team of engineers and researchers has consistently developed state-of-the-art innovations for the dental industry. As an independent and hardware-neutral technology provider, our goal is to push the limits of digital dentistry through software solutions.



Flexibility as you require it

Experience maximum flexibility and freedom through exocad's modular and open approach. It's not just the software that is flexible, the business model is too. You can mix and match modules – it's all your choice.



Truly future-proof

We're the dental CAD/CAM software provider with the widest choice of integrated solutions using third-party scanners, mills, printers, and materials. And we are always open to new ideas, ready to support today's and tomorrow's best solutions to meet and exceed our customers' requirements.

Your benefits at a glance

Create exceptional dental solutions for almost any indication

DentalCAD supports you in designing various esthetic and functional dental restorations and appliances based on individual anatomies and requirements

Stay ahead of your competitors

DentalCAD is developed based on latest research results and market insights and is continuously innovated by our team of engineers

Minimize training costs

DentalCAD is easy to learn and guides you step-by-step through the process

${\bf Maximize\ your\ return\ on\ investments}$

DentalCAD enables you to integrate hardware and materials of your choice

Access extensive features and functionalities

DentalCAD allows you to individually adjust each setting and offers you a broad range of supplementary tools in the expert mode

Enjoy exceptional flexibility

DentalCAD enables you to control every step according to your requirements and fully adapts to your workflows, equipment and services

Profit from an unlimited number of cases

DentalCAD has no hidden costs or click fees

Enjoy freedom of choice

DentalCAD supports file formats for open scanners, 3D printers, and milling machines so you can work with your existing equipment

Collaborate effortlessly with your partners

DentalCAD facilitates your communication with clients and service providers for predictable outcomes.

Experience hassle-free and speedy operations

DentalCAD is ultrafast in processing even high data volumes, thereby guaranteing you maximum ease of use and performance

Integrate workflows seamlessly

DentalCAD interoperates with all exocad products and add-on modules

Expand your service offerings

DentalCAD can be upgraded with various add-on modules according to your needs

Benefit from our proven software platform

exocad software has been established in labs for 10 years

Our solid foundation - dental CAD software from exocad

exocad was founded under the principle of being truly open and connected. As the worldwide leading OEM manufacturer for dental CAD software, our core competence is to establish interoperability standards. Manufacturers can thus integrate their databases, products, libraries and services. These integrations allow companies to focus on their core business while we continue to expand the depth of supported indications.







Headquarters Germany

exocad GmbH Julius-Reiber-Straße 37 64293 Darmstadt Germany

Tel: +496151/6294890 Fax: +496151/6294899 info@exocad.com

America

exocad America, Inc. 7 Wheeling Ave, Suite 1 Woburn, MA 01801 <u>USA</u>

Tel: +1855-EXO-4CAD (396-4223)
Fax: +1617-963-1506
info@us.exocad.com

Benelux

exocad Benelux S.à.r.l. 2, rue de Drinklange 9911 Troisvierges Luxembourg

Tel: +352278061456 Fax: +496151/6294899 info@exocad.com

Asia

exocad Asia Ltd.
Room 1020-21A, Ocean Centre
5 Canton Road, Tsim Sha Tsui Kowloon
Hong Kong

Tel: +852-37524160 Fax: +852-37524036 info@asia.exocad.com

UK

exocad UK Ltd. Queensway Business Centre Middlesbrough, TS3 8BQ UK

Tel: +441642843016 info@exocad.com

Your exocad dealer